## Prof. Dr. Alexander Hillert Textual Analysis

# Chapter 4: Programming in Python

July 18, 20, and 22, 2022

WHU – Otto Beisheim School of Management







- **Part 1:** Getting familiar with Python  $\bullet$
- **Part 2:** Preparing documents for textual analysis
- Part 3: Textual analysis (tone)
- Part 4: Readability, language complexity, and textual similarity
- **Part 5:** Machine learning







Part I – Programming Problems

### Agenda of part I

- "Problem 0": if you have not installed Python on your computer yet, read the document "Getting\_started\_Python.pdf". It shows how to install Python and how to start/use "Spyder".
- Problem 1: basic Python commands for working with text data.
- Problem 2: identifying and downloading data from the SEC's EDGAR system.
   Task 1: identify the files of interest from the aggregate file list.
   Task 2: download all files of interest.







Relevant Variable Types in Python (1)

### Variable types

Integer / float = (whole) number 1.

Name	Туре	Size	
float_variable	float	1	1.2345
integer_variable	int	1	5

- Relevant for us: number/percentage of X words, iterate over Y documents. Ο
- 2. String = text
  - Can be entire document but also just a single word.

Name	Туре	Size	
<pre>string_variable_1</pre>	str	1	This is Microsoft's form 10-K
<pre>string_variable_2</pre>	str	1	word

Relevant for us: text is main variable of interest. Ο



Value

Value

filing for the fiscal year ended...





Relevant Variable Types in Python (2)

### Variable types - continued

#### 3. List = collection of variables

Different variable types can be combined. Ο

Name	Туре	Size		
list_example	list	4	[1, 'hello', -0.456,	'Thi

- string ("This is some text").
- Relevant for us: split a text into parts (paragraphs, sentences, words). Ο Example: string\_variable\_1 split into words.

Name	Туре	Size			
list_of_string_1	list	14	['This', ]	'is',	'Microsoft

List elements can be called by putting [X] after the name of the list. Ο Caution: element count starts at 0.

#### **Generate and replace variables** Syntax: *Variable name = value* Examples:

- 1. i=4
- text="hello" 2.
- list\_var=[1,"hello","some text", -1.234] 3.


There is no "generate" or "replace" command as in Stata.

Value

```
is is some text']
```

 $\circ$  1<sup>st</sup> element: integer (1), 2<sup>nd</sup> element: string ("hello"), 3<sup>rd</sup> element: float (-0.456), 4<sup>th</sup> element:

```
Value
', 's', 'form', '10', 'K', 'filing', 'for', 'the',
                                    In [13]: list_of_string_1[4]
                                    Out[13]: 'form'
                                    In [14]: list_of_string_1[0]
                                    Out[14]: 'This'
```



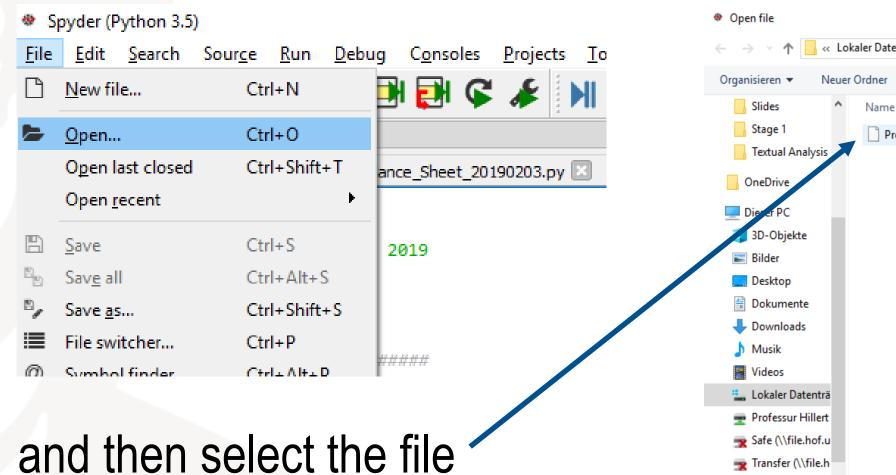


#### Problem 1: Introduction to Python (1)

### Problem 1


- covers basic commands that we will need in our textual analyses.
- consists of eight tasks that are explained on the subsequent slides.
  - Please open 'Spyder' and start working on the tasks.
  - You can use the 'Problem\_1\_form.py' ("Programming" → "Programming Problems Template") and add your programming code to the template. To open the template, click on "File" → "Open"

Dateiname:



			×	$\rightarrow$ it will show up in your
Datenträger (C:) > Lehre > Textua	al Analysis → Programming → Vorlagen	✓ Ö "Vorlag	jen" durchsuchen 🔎	Spyder (Python 3.5)
ner			:::	<u>File Edit Search Source Run Debug Consoles Projects Tools View</u>
ame	Änderungsdatum Typ	Größe		🗋 🖕 🖺 🐂 🧮 @ 🕨 🏹 🖓 🌾 🔛 端 🚍
Problem_1_form.py	15.02.2019 22:05 PY-Datei	2 KB		Editor
				Problem_1_form.py 🗵
				1 # -*- coding: utf-8 -*-
				3 Created on Fri Feb 15 21:37:53 2019
				5@author: ahillert 6 """
				7
				8 ####################################
				10 ####################################
				11
				12
				13 # Task 1: open the file 'Fun_with_Python.txt' in Spyder and p
				14 # The file can be found in our data folder 15
				16 # ENTER YOUR COMMANDS HERE
				17
				18
				<pre>19 # Task 2: Write the content of 'Fun_with_Python.txt' to a new 20 # with the name 'More_fun_with_Python.txt'.</pre>
				21
:		V Suppo	orted text files (*.py;*.R;*.jl 🗸	
<u> </u>				
		Of	ffnen Abbrechen	







Problem 1: Introduction to Python (2)

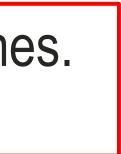
- Open files
  - o input\_file = open('path/filename', 'r') Example input\_file=open('C:/PhD Course on Textual Analysis/document.txt','r')
  - $\circ$  'r' means read; 'w' means write.
  - $\circ$  In the write mode, Python will create the file automatically if it does not exist.
  - Open() just creates a reference to the file but is not the content of the file.
- Read content of a file o input\_text = input\_file.read()  $\rightarrow$  input\_text will be a string variable
- <u>Display text</u>: print('Good morning'), print(input\_text)
- **Task 1:** open the file 'Fun\_with\_Python.txt' in Spyder and print its content.

- Python commands are *italicized*.
- When you copy commands from the slides make sure that the quotes ' are copied correctly (not ' or ').
- Python accepts both single quotes ' and double quotes ".

'input\_file' and 'input\_text' are variable names. You can use whatever names you like.









Problem 1: Introduction to Python (3)

- Write content to a file
  - output\_file = open('path/filename', 'w')
  - output\_file.write('Text')
- Task 2: Write the text of 'Fun\_with\_Python.txt' to a new text file with the name 'More\_fun\_with\_Python.txt'.
- At the end of your program code, you should <u>close all files</u>.
  - $\circ$  This is particularly important when you write something in a file.
  - Example: Ο
    - output\_file.close()



If you do not close the file, the content will not be saved on the hard drive.





#### Problem 1: Introduction to Python (4)

Loops • While loop i = 1while i<10: some command(s) i = i + 1• For loop for i in range(2,10): some command(s)

• Task 3: Write a loop that prints some text ten times.

When using while loops remember to increase the counter in each iteration (i = i + 1)! In for loops, Pythons does that automatically.

 $\circ\,$  In for loops, the upper bound is not included  $\rightarrow$  the example above starts at 2 and ends at 9.





Problem 1: Introduction to Python (5)

- How to <u>split text</u> in single lines?
  - $\circ$  input\_text\_line = input\_text.split('\n')
  - Example:
    - line\_of\_text = input\_text.split('\n')
    - print(line\_of\_text[0])
- How many lines of text are there?
  - length=len(input\_text\_line)
  - Example: print('There are :'+str(*length*)+' lines of text')
- **Task 4:** Print the text of the "Fun\_with\_Python" file line by line! is the text from the "Fun\_with\_Python" file. For example, 'Line 4: See slide 7 for help.'

- The split commands transforms a string variable (text) to a list of individual elements.
- One can access the individual elements by the element ID ranging from 0 to N-1.
- The element ID has to be put in brackets, e.g. *list[4]*.
- The ID starts at 0, i.e. the first element of a list is *list[0]*.
- Python cannot combine text (strings) and numerical values (integers)  $\rightarrow$  you need to convert numbers to text first using 'str(numerical\_variable)'.

More specifically, the line should read 'Line i: TEXT', where i is the number of the line and TEXT





Problem 1: Introduction to Python (6)

- <u>Count</u> how often a word appears in a text o text = 'This is some example of some text' o text.count('some')  $\rightarrow$  result: 2



#### Task 5: Count how often the word 'good' appears in the document 'Fun\_with\_Python.txt'!





Problem 1: Introduction to Python (7)

- If condition
  - if variable == value:
    - some command(s)
  - Example: i = 2if i>=1:



- print('variable i larger or equal one')
- Task 6a: Now, print only the lines that contain the word 'good'! Hint: combine the line-by-line printing from Task 4 with the command ".count()" from Task 5 and 0 the if condition from this slide.
- Task 6b: Look at the output of Task 6a. Is there a problem?

• The commands in the if conditions must be indented (i.e., put a tab before the command). There is no closing statement like 'end if'  $\rightarrow$  indents indicate which commands are grouped together.





12

Problem 1: Introduction to Python (8)

#### Task 6b solution:

- $\circ$  The problem is that the command ".count()" considers all potential matches, including matches within another word.
- $\circ$  Example: "The factory produces many goods.".count("good")  $\rightarrow$  result: 1 match "good" is part of "goods".
- o Going back to Task 5 (count how often "good" is found) shows a massive overcounting: 1. Count how often the word 'good' appears in this text. 2. Now, print only the lines that contain the word 'good'.

- 3. Replace the word 'good' by 'excellent' and [...]
  - The factory produces many goods. × 4.
  - Due to supply shortages the cost of goods sold [...] \* 5.
  - 6. This is not good news! ✓
  - $\rightarrow$  Only 4 out of the 6 matches are correct.





#### Problem 1: Introduction to Python (9)

### • Task 6b solution - continued:

- How to get an accurate count?
- Adding leading and trailing whitespaces can help.
  - $\rightarrow$  input\_text.count(' good ')  $\rightarrow$  Result: 1
- Problem: the other three matches are enclosed by quotes, e.g., "Count how often the word" 'good' appears in this text."  $\rightarrow$  whitespaces do not match.
- There can be further problems like the word of interest being followed by symbols ("good," or "good!").
- **Conclusion:** We need a more general solution that takes all potential word boundaries 0 (including "", ".", "!", and ",") into account.  $\rightarrow$  Regular expressions (Problem 3) allow to search for word boundaries.





Problem 1: Introduction to Python (10)

- <u>Count how often a word appears at a specific position.</u>
  - text = 'This is some example, some text'
  - text.startswith('some')
  - text.endswith('some')
- **Task 7:** Next, print only the lines that start with the word 'This'. Does it make a difference whether you search for "This" or "this"?

- Note that ".startwith()" and ".endswith()" are subject to the same problem as ".count()".
- few words other than "This" that start with "This".



In this specific example ".startswith("This")" it is less likely to result in mismatches, as there are





Problem 1: Introduction to Python (11)

- How to <u>replace</u> text?
  - o text = 'The company sells some products.'
  - o new\_text = text.replace('some', 'any')
  - o print(new\_text)
    - $\rightarrow$  'The company sells any products.'
- **Task 8a:** Replace the word 'good' by 'excellent' and display the new text.
- Task 8b: Look at the new text. Is there a problem with the ".replace()" command?







Problem 1: Introduction to Python (12)

- Task 8b solution:
  - Yes, there is the familiar problem that matching text parts are changed no matter whether they are actual words or parts of words.
  - Examples:
    - The factory produces many goods. → The factory produces many excellents.
       Due to supply shortages the cost of goods sold [...] → Due to supply shortages the cost of
    - Due to supply shortages the cost of <u>go</u> excellents sold [...]
  - We could try to fix this problem by requiring the word that should be replace to be enclosed by whitespaces. However, there are many word boundaries (incl. " ", ",", ".").
  - Conclusion: We need a more general solution that takes all potential word boundaries (including " ", ".", "!", and ",") into account.
     → Regular expressions (Problem 3) allow to replace words enclosed by word boundaries.



17

Problem 1: Introduction to Python (13)

- How to delete variables?
  - A single variable: *del variable\_name*
  - All variables: %reset
    - This command must be executed in the command window.
- Hint: Work with the Editor and not with the Python Console
  - You can save your code and modify it later if necessary.
  - To insert comments use:
    - #, .e.g., "# This line is a comment and not program code", or |||

comment line 1 comment line 2 comment line 3 ///



- " (three single quotes) before the lines that should not be executed and " after the lines, e.g.,





Problem 2: how to find and download SEC filings?

### **Problem 2**

- Scenario:
  - 10 and March 20, 1998.
  - Task 1: How do you identify them?
  - Task 2: How do you download them automatically?
  - We will split this Problem in two parts. The first part (task 1) deals with the identification of the filings while the second part (task 2) covers the download.
  - For the second part, there are some additional commands you must learn.

"Problem\_2\_SEC\_Filings\_Part1\_Identification\_form.py" and "Problem\_2\_SEC\_Filings\_Part2\_Download\_form.py".



• Assume you want to obtain the 10-K filings that have been filed with the SEC between March

As in Problem 1, you find two code templates on Moodle. The templates show the basic program structure, and your task is to fill in the missing commands.



Problem 2: instructions (1)

#### Your task in this problem:

- In our data folder, you find the file "formidx\_1998Q1.txt". It is a copy from the "form.idx" available at https://www.sec.gov/Archives/edgar/full-index/1998/QTR1/. This file contains a list of all documents that have been filed with the SEC in the first quarter of 1998.
- In the first step, you should identify all filings that match the conditions mentioned on the previous slide. Please write a program that copies the information of these filings to a new csv file.

  - Column 1: Form type
  - Column 2: Company name
  - Column 3: CIK
  - Column 4: Filing date
  - Column 5: Link to the complete submission file







Problem 2: hints for task 1 (1)

#### Hints for this problem

Program structure

- Open the txt file with all filings.
- Create the new csv file and write the variable names in the first line.
- Go over the txt file line by line (→ use a loop) and check whether the selection criteria are satisfied.
  - o If so, copy the line to the csv file and go to the next line.
  - o If not, go to the next line directly.
  - $\circ$  How can you identify the different information items?  $\rightarrow$  see next slide
- Close the files.








Problem 2: hints for task 1 (2)

#### Hints for this problem

- How can you identify the different information items? The list of filings, form.idx, from the SEC has a fixed column width for each variable.
  - Filing type: position 1 to 12
  - Company name: position 13 to 74
  - CIK: position 75 to 86
  - Filing date: position 87 to 98
  - Link: position 99 to end of line
- Python command for substrings
  - o text='This is some text'
  - print(text[5:7])
  - o print(text[:5])
  - o print(text[9:])



- The information on the position/length of the columns is based on "human counting", i.e., the first character in a line is position 1.
  - Python, however, starts counting at 0.  $\rightarrow$  the first character is element 0!
  - Remember that Python does not include the upper bound in intervals. E.g., *text[2:4]* gives you the third and fourth
  - character using "human counting" and elements 2 and 3 in Python counting.







#### Problem 2: new commands for task 2

#### New commands to download files:

- There are several packages to download files.
- We use the package urllib.request.
  - o import urllib.request
  - The command to download a file is urllib.request.urlretrieve(URL, folder\_filename)
  - URL should contain the url, the internet address, of the file you want to download.
  - o folder\_filename is a string with the folder and filename
  - Try the following command:
    - url='http://www.sec.gov/Archives/edgar/data/933136/0000891020-98-000348.txt'
    - folder\_filename='C:/Courses/Textual Analysis/Washington\_Mutual\_10-K.txt' Choose some folder where you have writing permission.
    - urllib.request.urlretrieve(url, folder\_filename)





Problem 2: instructions (2)

#### Your task in this problem:

- In the second step, you should download the first 20 filings you have identified in first part of the Problem. (We download only the first 20 filings to save time.)
  - Create a new folder with the name "SEC Filings" in which you save the 10-K filings.
    - To create a folder:
      - import os
      - os.makedirs(folder), exist\_ok=True)
      - E.g.: os.makedirs('C:/Courses/Textual Analysis/Problems/Task2')
  - To be able to uniquely identify files, use a combination of CIK and the last part of the link (the part after the last /) as file name, e.g., 933136\_0000891020-98-000348.txt.
  - You have to put 'http://www.sec.gov/Archives/' before the link (last column in the csv file) otherwise the url is incomplete.





Problem 2: hints for task 2

#### Hints for this problem:

Program structure

- Open the csv file from part one of the problem.
- Go over the csv file line by line ( $\rightarrow$  use a loop).
- Extract the CIK and link ( $\rightarrow$  last part of link  $\rightarrow$  filename).
- Download the 10-K filings.
- Close the csv file.









- **Part 1:** Getting familiar with Python
- Part 2: Preparing documents for textual analysis  $\bullet$
- Part 3: Textual analysis (tone)
- Part 4: Readability, language complexity, and textual similarity
- **Part 5:** Machine learning









#### Introduction to Part 2 (1)

#### **Motivation**

- In the first part, we have learnt  $\bullet$ 
  - The basic Python commands for handling text data. Ο
  - How to identify SEC filings in EDGAR.
  - How to obtain filings from EDGAR.
- In this part, we will learn how to edit filings such that we can perform a textual analysis.
- $\bullet$ 
  - output list from the previous Problem; filename "0000950130-98-001359.txt")
  - 98-001359-index.html.

What do we need to do before performing the textual analysis, i.e., the counting of sentiment words?  $\rightarrow$  Look at the following example: 10-K of ABT Building Products Corp from March 20, 1998 (the first file in the

-> For a better formatted version, access the file at <a href="http://www.sec.gov/Archives/edgar/data/902476/0000950130-">http://www.sec.gov/Archives/edgar/data/902476/0000950130-</a>

 $\rightarrow$  As a second, more recent example, consider Microsoft Corp.'s 10-Q filing from April 26, 2018. -> Full submission file: https://www.sec.gov/Archives/edgar/data/789019/000156459018009307/0001564590-18-009307.txt  $\rightarrow$  Main document: https://www.sec.gov/Archives/edgar/data/789019/000156459018009307/msft-10g\_20180331.htm









Introduction to Part 2 (2)

#### **Editing operations**

- Identify and extract the relevant part of the complete submission file.
- Remove tables.
- Delete html code, in particular for the more recent filings.
- Remove the document header, legal disclosures, etc.

### How to implement the editing? $\rightarrow$ Regular expressions

- are a powerful tool that will help us in performing the steps described above.
- are related to the commands "count()", "replace()", and "startswith()" from the first part. However, they are more powerful, as they allow to search for general text patterns. For example:
  - All words written in upper case
  - All words with five characters
  - Numbers





#### Overview of Problems in Part 2: Preparing documents for textual analysis

#### **Programming Problems in Part 2**

- Problem 3: Work through the introduction to regular expressions.
- Problem 4: Application of regular expressions on a stylized file.
- Problem 5: Preparing an exemplary SEC filing for textual analysis.
- Problem 6: Preparing a set of SEC filings for textual analysis.

 $\rightarrow$  Before we turn to Problem 3, we need to discuss encoding of text files.





#### Encoding of SEC filings

### **Encoding of SEC filings**

- Having obtained the SEC filings, the first step is to open the file. Even though opening a file sounds easy, one can make errors at this stage already due to an incorrect encoding format. • There are different encoding formats, e.g., ASCII, UTF-8.

  - Using an incorrect encoding format, results in incorrectly displayed text characters.
  - $\rightarrow$  When working with text files, you should make sure that you use the correct format.
- The SEC requires filings to be encoded in ASCII (American Standard Code for Information) Interchange) format.
- The SEC's guideline for filers is available at: <u>https://www.sec.gov/info/edgar/quick-</u> reference/create-ascii-files.pdf.
- The first 128 characters of Unicode correspond one-to-one with ASCII  $\rightarrow$  ASCII text will be correctly encoded by UTF-8 (Unicode).







Encoding in Python (1)

### **Encoding in Python**

- In Python you can specify how files should be encoded when opening files: open(file, mode=, encoding='X', errors='Y')
  - The default encoding depends on your machine's environment: *import locale*

locale.getpreferredencoding()

- $\rightarrow$  It is better to specify the encoding explicitly.
- Encoding: X can be
  - *'utf-8'*: all languages; should include all symbols
  - 'ascii': English language; does not include special characters é, ï, ô, etc.
  - 'cp1252': Western Europe
- See <a href="https://docs.python.org/3/library/codecs.html#module-codecs">https://docs.python.org/3/library/codecs.html#module-codecs</a> for details.

#### $\rightarrow$ Recommendation: in general, use utf-8; for SEC filings, ascii also okay.

```
In [1]: import locale
In [2]: locale.getpreferredencoding()
Out[2]: 'cp1252'
```







Encoding in Python (2)

### **Encoding in Python - continued**

- open(file, mode=, encoding='X', errors='Y') error handling: Y can be
  - *'strict'* raises an error. The default (not selecting an option) has the same effect.
  - o 'ignore' ignores errors. Can lead to data loss.
  - Ο
  - There are further options (see <a href="https://docs.python.org/3/library/functions.html#open">https://docs.python.org/3/library/functions.html#open</a>) Ο



'replace' causes a replacement marker (such as '?') to be inserted where there is malformed data.





#### Problem 3 – Introduction to regular expressions

#### **Problem 3: introduction to regular expressions**

- In our course folder, there is a detailed introduction to regular expression: "Introduction\_Regular\_Expressions.py". The accompanying txt file ("Text\_Introduction\_Regular\_Expressions.txt") is in the "Data" folder.
- work using examples.
- Regular expressions (regex) are not only an essential tool for textual analysis but also for helpful in this task and save you from collecting data manually.
- what the commands are doing.

• This code presents popular regular expression commands and illustrates how the commands

collecting unstructured data. For example, assume that you want to identify the year of birth, the university education, and/or previous employers of executives from their bios. Regex will be very

• Your task in Problem 3: work thoroughly through the code of the regex introduction and learn





Problem 4 – Application of regular expressions (1)

#### **Problem 4**

- similar way as SEC filings.
- Please complete following tasks:
- Task 1: Delete the tables from the file. Hints:

  - Commands: 0  $match=re.search(...) \rightarrow match.start() and match.end()$ and new\_text=text[:begin\_table]+text[end\_table:]
- Task 2: Delete the exhibit from the file. because we will delete all (remaining) html code in task 3 anyway.



#### The programming template for this problem is "Problem\_4\_Application\_Regular\_Expressions\_form.py".

Look at the file "Exercise\_4\_Application\_Regular\_Expressions.txt", which contains text structured in a

In the end, you should have a new document that only contains the relevant (main) text.

identify the position of the start and of the end of each table and remove the text in between.

Hint: you can proceed as in task 1. You do not need to delete the <DOCUMENT> in the line before <TYPE>









#### Problem 4 – Application of regular expressions (2)



- Task 3: Delete the remaining html code.
- Task 4: Delete numbers.
- Task 5: Delete symbols. Hints:
  - o re.sub() is helpful here.
  - before the symbol to escape its special meaning.
- Task 6: Write the (remaining) main text to a new file.





#### The programming template for this problem is "Problem\_4\_Application\_Regular\_Expressions\_form.py".

Hint: html code starts with < and ends with >. Use re.sub() to identify and delete html code.

o some symbols have special meanings in regular expressions. You have to put the backslash







Removing html code (1)

### Professional package to remove html code

- There are cases in which a simple command like re.sub('<[^>]{1,}>', '', text) does not properly
  remove html code.
- The Python tool "Beautiful Soup" handles html documents very well  $\rightarrow$  use it.
- If you use Anaconda/Spyder the "Beautiful Soup" package should be pre-installed.
   You can skip the subsequent slide and only need to import the package at the beginning of your code.





Removing html code (2)

### Installation of "Beautiful Soup" (if not pre-installed) Alternative 1:

- Open the command prompt (admin mode) and type "pip install beautifulsoup"  $\bullet$ Alternative 2:
- Download the package from <a href="https://www.crummy.com/software/BeautifulSoup/#Download">https://www.crummy.com/software/BeautifulSoup/#Download</a>. (Most recent version may no longer be version 4.7.1.)
- Unzip the installation file 2.
  - Unzip the downloaded file "beautifulsoup4-4.7.1.tar.gz".
  - Н. file "beautifulsoup4-4.7.1.tar"
- 3. here" ("Eingabeaufforderung hier öffnen")
- 4. Type "setup.py install"
- 5.

Go to the (in I. created) folder "beautifulsoup4-4.7.1.tar" and open the subfolder "dist" and unzip the

Go to the sub folder "beautifulsoup4-4.7.1.tar\dist\beautifulsoup4-4.7.1\" (in this subfolder there should be the file "setup.py") and press the shift key and do a right mouse click. Select "open command window

If everything went smoothly the command prompt will display that the installation was successful.





Removing html code (3)

# How to use Beautiful Soup in Python?

- Import the module at the beginning of your code *"from bs4 import BeautifulSoup"*
- And have Beautiful Soup delete the html code: text\_without\_html=html\_text.get\_text()

### **Problem 4 – alternative Task 3**

Repeat task 3 ("Delete the remaining html code") using Beautiful Soup.



Open the "input\_text" that contains html code: html\_text=BeautifulSoup(input\_text, 'html.parser')





### Problem 5 – Prepare a 10-K filing for textual analysis

### **Problem 5**

Edit the 10-K of ABT Building Products Corp from March 20, 1998 (the first file in the output list from Problem 2; filename "0000950130-98-001359.txt") in a way that we could run a sentiment analysis afterwards. In the end, you should have a new txt-file with the main text.

- Major tasks: delete
  - o the document header, i.e., all uninformative text at the beginning of the 10-K
  - the tables  $\rightarrow$  copy your command(s) from Problem 4 Ο
  - the exhibits  $\rightarrow$  copy your command(s) from Problem 4
  - the html code  $\rightarrow$  copy your command(s) from Problem 4
- Further tasks: delete
  - o numbers  $\rightarrow$  copy your command(s) from Problem 4
  - $\circ$  symbols  $\rightarrow$  copy your command(s) from Problem 4
  - single character words



The programming template for this problem is "Problem\_5\_Clean\_SEC\_Filing\_form.py".







### Problem 6 – Prepare a set of 10-K filings for textual analysis

## **Problem 6 – Additional Problem:**

- Prepare the 200 10-Ks from the file "10-K\_Sample\_2011Q1\_Input.csv" for a tone analysis. You have to repeat the tasks from the previous problem in a loop.
- The files are available as zip file "10-K\_Sample.zip" in our course folder.
- In the end, you should have 200 new "clean" files. Save these files using the old filename  $\bullet$ and add "\_clean", e.g., "54681\_0000054681-11-000009\_ clean.txt"
- Hints:
  - The program is very similar to the one from the previous problem.
  - However, you need a loop to go over all 200 10-K filings.
  - $\circ$  In case of encoding errors, use the errors="ignore" option in the open() command.



As Problem 6 is very similar to P5 and to save time, we will not discuss it in class. You find the solution on Moodle.



Helpful program for editing texts (1)

# **Text editors - Software recommendation**

- $\bullet$ compare the original and edited text to identify the changes.
- Notepad++ is a good choice.
  - Available for free at <a href="https://notepad-plus-plus.org/">https://notepad-plus-plus.org/</a>.
  - Very handy "Compare" plugin.

2	*new	v 1 - Notepad++
<u>D</u> a	tei	<u>B</u> earbeiten <u>S</u> uchen <u>A</u> nsicht <u>K</u> odierung S <u>p</u> rachen <u>E</u> instellungen Werkzeuge <u>N</u>
		🔚 🖷 🗟 🕼 🕹   🖌 🐚 🆿   Ə 🧲   🏙 🍢   🔍 🔍   🖼 🔩   🏣 1 🚦
	chang	ge.log 🗵 🔚 Sample_Reports_Moodys.txt 🗵 🔚 Sample_Reports_Fitch.txt 🗵 🔚 new 2 🗵
	1	THIS LOAN AND SECURITY AGREEMENT this "Agreement", is ente
		FOOTHILL, Inc, California corporation "Lender" and SWANK,
	2	. DEFINITIONS AND CONSTRUCTION.
	3	Definitions. As used in this Agreement, the following
	4	"Account" means an account as that term is defined in the
	5	"Account Debtor" means any Person who is obligated on an A
	6	"ACH Transactions" means any cash management or related se
		processing of electronic fund transfers through the direct
		Product Provider for the account of Borrower or its Subsid
	-	

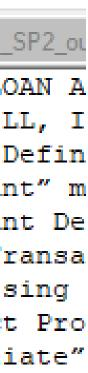


### When editing texts (e.g., removing disclaimers, tables, numbers) we may want to quickly Plugin Manager Available Updates Installed

### Plugin Category Available Version Stability 3P - Progress Programmers Pal Others 1.7 Good ActiveX Plugin 1.1.7.3 Good Others AnalysePlugin 1.10.32 Good Others AndroidLogger 1.2.6.2 Good Others Automation Scripts 1.0.4 Good Others AutoSave 1.5 Good Others Autosave2 Others 1.0 Good Bookmark Manager 0.1.0.97 Good Others ProductoChor Erweiterungen Fenster ? Ausfüh<u>r</u>en Makro 🔺 🔻 🔟 📑 💹 🕗 🚞 == =3 $\overline{\mathbf{z}}$ Compare >Converter $\geq$ Sample\_Reports\_SP2\_c MIME Tools $\geq$ WELLS FARGO red into as of THIS LOAN A Inc, Delaware FOOTHILL, I NppExport $\geq$ Show Plugin Manager Plugin Manager >terms shal: "Account" About Code. "Account De "ACH Transa ccount, chattel paper, or General Intangible. rvices including the Automated Clearing House processing Product Pro Federal Reserve Fedline system provided by Bank "Affiliate" liaries. - -









### Helpful program for editing texts (2)

### Compare plugin in Notepad++

📔 C:\Fo	rschungsprojekte\Rating Reports\Text Data\Moodys\Sample_Reports_Moodys.txt - Notepad++			- 0
<u>D</u> atei	<u>B</u> earbeiten <u>S</u> uchen <u>A</u> nsicht <u>K</u> odierung S <u>p</u> rachen <u>E</u> instellungen Werk <u>z</u> euge <u>M</u> akro Ausfüh <u>r</u> en Er <u>w</u> eiterungen Fe <u>n</u> ster <u>?</u>			
🕞 📥	🗄 🖻 🖻 🕼 🍐 🖌 🛍 🛅 ⊃ 😋 🏙 🍖 🔍 🖼 🖼 🔚 🖬 🚛 🗊 📰 🖉 🐼 🖉 💷 💿 💌 🖬 🖳 📮 🚍			
🔚 chang	e.log 🔀 🔚 Sample_Reports_Moodys.txt 🔀 🔚 Sample_Reports_Fitch.txt 🗷 🔚 new 2 🔀	🚦 🔚 Sam	mple_Reports_SP2_output.txt 🗵 🔚 Sample_Reports_Moodys_output.txt 🗵 🔚 Sample_Reports_Fitch_output.txt 🗵 🔚 new 1 🗵	Compare NavBar
	base. According to the rating agency, the company has also adopted more disciplined 🔨		base. According to the rating agency, the company has also adopted more disciplined	
	approaches to risk management, capital management and corporate development initiatives.		approaches to risk management, capital management and corporate development initiatives.	
118	Moody's said that although Citicorp has historically had a large earnings concentration	118	Moody's said that although Citicorp has historically had a large earnings concentration	
	with its U.S. credit card business, this concentration has diminished, and therefore		with its U.S. credit card business, this concentration has diminished, and therefore	
	Citicorp is not heavily dependent on earnings from this sector.		Citicorp is not heavily dependent on earnings from this sector.	
119	Moody's added that Citicorp's credit card business has had below-average credit losses.	119	Moody's added that Citicorp's credit card business has had below-average credit losses.	
120	Moody's added that Citicorp's consumer and corporate banking businesses in emerging	120		
	markets now contribute half of the company's profits and most of its earnings growth.		markets now contribute half of the company's profits and most of its earnings growth.	
	Although these operations are a potential source of earnings volatility, they also		Although these operations are a potential source of earnings volatility, they also	
	generate strong returns.		generate strong returns.	
121	Moody's believes that the potential risk associated with such businesses is mitigated by the	121	Moody's believes that the potential risk associated with such businesses is mitigated by the	
	broad geographical diversity of these businesses.		broad geographical diversity of these businesses.	
122	In addition, the company has demonstrated a relatively low risk appetite, and much of the	122	In addition, the company has demonstrated a relatively low risk appetite, and much of the	
	corporate banking business in these markets is not credit-related.		corporate banking business in these markets is not credit-related.	
123	Moody's said that although future acquisitions or mergers of scale are possible, they	123	Moody's said that although future acquisitions or mergers of scale are possible, they	
	would be unlikely to affect Citicorp's creditworthiness substantially.		would be unlikely to affect Citicorp's creditworthiness substantially.	
124	Citicorpthe senior debt rating to Aa3 from Al; the subordinated debt rating to Al from	124		
	A2; the preferred stock rating to "aa3" from "al"; and the counterparty rating to Aa3 from			
1.05	A1.			
125	Citibank, N.Athe rating of the bank for long-term deposits and other senior obligations	125		
	to Aa2 from Aa3; the counterparty rating to Aa2 from Aa3; and the bank financial strength			
	rating to B+ from B.			
126	Citibank (Nevada), N.A the rating of the bank for long-term deposits and other senior	126		
	obligations to Aa2 from Aa3 and the counterparty rating to Aa2 from Aa3.			
127	Citibank (New York State) the rating of the bank for long-term deposits and other senior	127		
1.00	obligations to Aa2 from Aa3 and the counterparty rating to Aa2 from Aa3.			
128	Citibank (South Dakota), N.A the rating of the bank for long-term deposits and other	128		
100	senior obligations to Aa2 from Aa3 and the counterparty rating to Aa2 from Aa3.	100		
129	Citibank International plc the rating of the bank for long-term deposits and other	129		
120	senior obligations to Aa2 from Aa3 and the counterparty rating to Aa2 from Aa3.	120		
130	Citibank Ltd the rating of the bank for long-term deposits and other senior obligations	130		
1.21	to Aa2 from Aa3 and the counterparty rating to Aa2 from Aa3.	1.21		
131	Citibank, N.A. (Brazil) the long-term deposit rating of B2; the short-term deposit rating of Net Drives and the series debt seties of Pl	131		
122	of Not Prime; and the senior debt rating of Bl. Citicorp, headquartered in New York, New York, had consolidated assets of \$290 billion	132		
132		132		
122	and stockholders' equity of \$21 billion as of March 31, 1997.	122		
133 134		133 134		
		134		
135	185500 2013-02-28	135	185500 2013-02-28	
136 137	185500_2013-02-28	136	185500_2013-02-28	
	= Nov York February 20 2012 Meedula today aggigned on No2 wating to the 2 years 5 years and	Let I	# Moodula today agaigned an Na2 mating to the 2 years 5 years and 10 years notes totaling 62 5	
138	New York, February 28, 2013 Moody's today assigned an Aa3 rating to the 2-year, 5-year and	138		
	10-year notes totaling \$2.5 billion issued by The Coca-Cola Company. All other ratings for		billion issued by The Coca-Cola Company. All other ratings for the company and its rated	
120	the company and its rated affiliates remain unchanged. The rating outlook is stable.	100	affiliates remain unchanged. The rating outlook is stable.	
139	The Coca-Cola Company's Aa3 rating and stable outlook reflect the system's leading position	139	The Coca-Cola Company's Aa3 rating and stable outlook reflect the system's leading position	





42

Importance of proper document editing (1)

To get texts that can be used in the later problems (e.g., determining the words per sentence (WPS), measuring textual similarity), we have to do further editing steps. When computing WPS, we split the text into sentences.  $\bullet$ 

- $\rightarrow$  split by ".", "?", and "!".
  - Delete dots in abbreviations: Inc., Corp., Mr., Ms., St. [WPS biased downwards]
  - Delete URLs: <u>www.someadress.com</u> [WPS biased downwards]
  - Delete file names: document.pdf or picture.jpg [WPS biased downwards]
  - Delete enumerations [WPS biased upwards] "!")
  - Ο They can be identified by sentences in UPPER CASE LETTERS.



They can be identified by lines without a symbol indicating the end of sentence (".", "?", and

Delete disclaimers and text parts that are mandated by the SEC [WPS biased upwards].

 $\rightarrow$  There are more procedures you can (and should) implement in your research project.





### Importance of proper document editing (2)

### Illustration of "sloppy" and "thorough" editing C:\Lehre\Textual Analysis\Programming\Files\10-K\_Sample\0000054681-11-000009\_clean.txt - Notepad++ Datei Bearbeiten Suchen Ansicht Kodierung Sprachen Einstellungen Werkzeuge Makro Ausführen Erweiterungen Fenster 🕞 🚽 🗄 🖷 🕞 😘 🚔 | 🖌 🛍 🖺 | Ə 🗲 | 🏙 🍢 | 🔍 🔍 | 🖫 🔂 🔚 🎩 🖉 💹 🖉 📼 🥑 | 🗉 🗈 🕨 🔤 🔚 change.log 🗵 🔚 0000054681-11-000009\_clean.txt 🗵 AGE BUSINESS RISK FACTORS 4 UNRESOLVED STAFF COMMENTS PROPERTIES LEGAL PROCEEDINGS REMOVED AND RESERVED MARKET FOR REGISTRANT'S COMMON EQUITY, RELATED STOCKHOLDER MATTERS AND ISSUER PURCHASES EQUITY SECURITIES MANAGEMENT'S DISCUSSION AND ANALYSIS OF FINANCIAL CONDITION AND RESULTS OF OPERATIONS FINANCIAL STATEMENTS AND SUPPLEMENTARY DATA CHANGES IN AND DISAGREEMENTS WITH ACCOUNTANTS ON ACCOUNTING AND FINANCIAL DISCLOSURE 11 12 CONTROLS AND PROCEDURES OTHER INFORMATION 13 14 = II 15 DIRECTORS, EXECUTIVE OFFICERS AND CORPORATE GOVERNANCE EXECUTIVE COMPENSATION 16 17 SECURITY OWNERSHIP OF CERTAIN BENEFICIAL OWNERS AND MANAGEMENT AND RELATED STOCKHOLDER I CERTAIN RELATIONSHIPS AND RELATED TRANSACTIONS, AND DIRECTOR INDEPENDENCE 18 PRINCIPAL ACCOUNTING FEES AND SERVICES 19 EXHIBITS, FINANCIAL STATEMENT SCHEDULES 20 21 SIGNATURES 22 EXHIBITS 23 index STATEMENT REGARDING FORWARDLOOKING STATEMENTS 24 25 Except for the historical information and current statements contained in this Annual Re on Form K, certain matters discussed herein or incorporated by reference, including, wit limitation, "Management's Discussion and Analysis of Financial Condition and Results of Operations", in press releases, written statements or other documents filed with or furn to the Securities and Exchange Commission "SEC", or in our communications or discussions through webcasts, conference calls and other presentations may be deemed to be forwardlo statements within the meaning of the Securities Act of as amended, and the Securities Exchange Act of as amended. Forwardlooking statements involve risks and uncertainties. Actual results could differ materially from those projected in or contemplated by forwardlooking statements due to number of important factors, including factors discussed under "Item A. Risk Factors" and " Management's Discussion and Analysi Financial Condition and Results of Operations." 26 BUSINESS 27 Katy Industries, Inc. "Katy" or the "Company" was organized as Delaware corporation in . are manufacturer, importer and distributor of commercial cleaning and storage products.

### GOETHE UNIVERSI FRANKFURT AM

		🔚 0000054	681-11-0000	09_cle	an_cle	an.txt	×																		
	<b>^</b> 8	1																							
		2																							
		3																							
	8	4																							
		5																							
		7																							
	8	8																							
	8	9																							
	Ë	10																							
		11																							
		12																							
		13																							
		14																							
		15 16																							
TERS		17																							
LIND	8	18																							
	8	19																							
		20																							
		21																							
		22																							
	8	23																							
		24		-					_													-		_	
rt	8	25 📫	Except																					_	
			on Form limitat												_		_								uc
ut	1.1		Operati			_							_											-	
ut			furnish			_																			
ut												-													
ut hed				ions	thr															_					
ut			discuss forward			-	emen	.63 W			ded.	For	rwar	iloo	king	stat	temer	nts	invol	Lve	risk	s and	d		
ut hed			discuss	look	ing	stat			as a	ameno															
ut hed			discuss forward	look ies	ing Exch	stat	Act	of				iffe	r mat	teri	ally	fro	n the	ose j	proje	ecte	d in	or			
ut hed ing e			discuss forward Securit	look ies inti	ing Exch es.	stat lange Act	Act ual	of resu	lts	coul	ld d				_								udin	g th	e
ut hed ing e			discuss forward Securit uncerta contemp factors	look ies inti late dis	ing Exch es. d by cuss	stat ange Act for ed u	Act ual ward nder	of resu look "It	lts ing em H	coul stat Risk	ld d: teme: Fact	nts ( tors	due d ″ano	to n i "l	umbe	r of	imp	orta	nt fa	acto	rs, :	incl		-	e
ıt hed ing ≧			discuss forward Securit uncerta contemp	look ies inti late dis	ing Exch es. d by cuss	stat ange Act for ed u	Act ual ward nder	of resu look "It	lts ing em H	coul stat Risk	ld d: teme: Fact	nts ( tors	due d ″ano	to n i "l	umbe	r of	imp	orta	nt fa	acto	rs, :	incl		-	e
ut hed		26 27 <b>≢</b>	discuss forward Securit uncerta contemp factors	look ies inti late dis al C	ing Exch es. d by cuss ondi	stat ange Act for ed u tion	Act wal ward nder and	of resu look "It Res	lts ing em H ults	coul stat Risk s of	Ld d: teme: Fac: Ope:	nts ( tors' rati(	due ( ″and ons.'	ton 1°1	umbe Mana	r of gemen	imp( nt's	Dis	nt fa cussi	acto ion	rs, : and 1	incl Anal	ysis	of	







- **Part 1:** Getting familiar with Python
- **Part 2:** Preparing documents for textual analysis
- Part 3: Textual analysis (tone)  $\bullet$
- Part 4: Readability, language complexity, and textual similarity
- **Part 5:** Machine learning •







Overview of Problems in Part 3: Textual Analysis – Computing Tone

# **Programming problems in Part 3**

- Problem 7: Determine the negativity of the edited 10-K filings from Problem 6. Negativity is measured by the percentage of negative words.
- Problem 8: Determine the positivity of the edited 10-K filings from Problem 6. Positivity is measured by percentage of positive words controlling for negations.
- As we deal with business/finance texts, we will use the dictionaries of Loughran and McDonald (2011). lacksquare
- To get comparable results, please use the edited 10-K filings from the zip file "10-K\_Sample\_clean.zip". These files have been created by the solution to Problem 6.











# **Problem 7: determine the negativity of annual reports**

- Compute the percentage of negative words according to the Loughran and McDonald (2011) dictionary of negative words for the 10-K filings from Problem 6.
- Your program should create a csv file that contains the CIK (column 1), the filename (column 2), the total number of words (column 3), the number of negative words (column 4) and the percentage of negative words (column 5).
- The file "LMD\_Neg.txt" contains the list of negative words according to the Loughran and McDonald (2011) dictionary. Each line contains exactly one word.

### $\rightarrow$ See the next slide for hints.

The programming template for this problem is "Problem\_7\_Tone\_Analysis\_form.py".









# **Problem 7: determine the negativity of annual reports - continued**

- Hints:
  - You need two loops. The first (outer) loop iterates the list of the 200 10-Ks, while the second (inner) loop iterates the 2,239 negative words in the LMD dictionary.
  - O You can split the text into single words by using the ".split()" or "re.split()" command. In regular expressions, "W" refers to a word boundary.
  - The ".count()" command is helpful as well. Compare the result of the following two count commands: text='poor poorer poorest'
    - *text.count('poor')* 1.
    - list\_of\_words=re.split('\W',text) 2. *list\_of\_words.count('poor')*
  - There are several ways of how to program a word count.



The programming template for this problem is "Problem\_7\_Tone\_Analysis\_form.py".





### Problem 7 – Validation of results (1)

# Validation of results

- Can we validate our programming results?
  - Ο
  - Ο

- Correlations
  - number of words: 0.7845
  - number of negative words: 0.8185 Ο
  - o negativity: 0.9183
  - Not bad. Where does the difference come from?
    - $\rightarrow$  Most likely from editing the documents.

Loughran and McDonald provide a file with information on all 10-K filings from 1994 to 2014. The file is named "LoughranMcDonald\_10X\_2014.xlsx" and can be downloaded from http://www3.nd.edu/~mcdonald/Word\_Lists.html.  $\rightarrow$  Compare our results to LMD

> Length according to our computations: Mean: 29,134 words; Min: 2684; Max: 93,369. Length according to LMD's file: Mean: 30,950 words; Min: 791; Max: 188,781. Negativity according to our computations: Mean: 1.64%; Min: 0.45%; Max: 3.30%. Negativity according to LMD's file: Mean: 1.69%; Min: 0.55%; Max: 3.52%.







# Validation of results - continued

- and Word Count (LIWC).
  - http://www.liwc.net/ Ο
  - The program performs a dictionary-based word count analysis. However, it is less powerful than self-made Python program. does not account for negations when measuring positive tone. cannot search for terms that consist of multiple words, e.g., "bank run".
  - However, we can use it as a benchmark for our self-programmed Python program. 0



• There are also commercial textual analysis programs. For example, Linguistic Inquiry





# Problem 8: determine the positivity of annual reports

- Determine the percentage of non-negated positive words according to the Loughran and McDonald (2011) dictionary for 10-K filings from Problem 6.
- Use Loughran and McDonald's (2011) procedure to control for negations.
   "We account for simple negation only for Fin-Pos words. Simple negation is taken to be observations of one of six words (no, not, none, neither, never, nobody) occurring within three words preceding a positive word." Loughran and McDonald (2011), p. 44.
- Create a csv file that contains the CIK (column 1), the filename (column 2), the total number of words (column 3), the number of positive words (column 4), and the number of non-negated positive words (column 5).
- The file "LMD\_Pos.txt" contains the list of positive words according to the Loughran and McDonald (2011) dictionary. Each line contains exactly one word.

## → See the next slide for hints.







Problem 8 – Determine the positivity of 10-Ks

# **Problem 8: determine the positivity of annual reports - continued**

- Hints:
  - The program structure is very similar to the one of Problem 7 (two loops).
  - three words are negations (e.g., the words at positions 238 to 240).

The programming template for this problem is "Problem\_8\_Tone\_Analysis\_Positive\_Words\_form.py".



 $\circ$  However, to determine the non-negated number of negative words, you need to take into account the three words before a positive word. Identify the position of the positive words (e.g., the 241<sup>st</sup> word of the document) and check whether the previous







- **Part 1:** Getting familiar with Python
- **Part 2:** Preparing documents for textual analysis
- Part 3: Textual analysis (tone)
- **Part 4:** Readability, language complexity, and textual similarity lacksquare
- **Part 5:** Machine learning •







Overview of Part 4: Readability, language complexity, and textual similarity

# Text characteristics other than positivity and negativity

- Other word lists
- Document complexity
- Textual similarity

## **Programming problems in Part 4**

- Problem 9: Calculate the average words per sentence (WPS).
- Problem 10: Compute the fraction of complex words.
- Problem 11: Determine the gross and net file size.
- Problem 12: Identify the most frequent words in a text.
- Problem 13: Word Stemming.
- Problem 14: Jaccard Similarity.





## **Problem 9: determine average number of words per sentence**

- sentence (WPS). Determine the average WPS for 10-K filings from Problem 6.
- number of words (column 3), the number of sentences (column 4), and the average WPS (column 5).
- Hints:

  - Ο end of a sentence, e.g., full stop, exclamation mark, and question mark.

The programming template for this problem is "Problem\_9\_Words\_per\_Sentence\_form.py".

• A common and appropriate measure of complexity is the average number of words per • Create a csv file that contains the CIK (column 1), the filename (column 2), the total

O You can use the same procedure as in Problem 7 and 8 to determine the number of words. To determine the number of sentences, you can split the document by symbols indicating the





How to identify sentences correctly? (1)

## **Sentence identification**

- - Ο later in the course.
  - NLTK includes a sentence tokenizer.
  - o Syntax
  - from nltk.tokenize import sent\_tokenize
  - *list\_of\_sentences=sent\_tokenize(text)*
  - Let's assess NLTK's performance by looking at some examples. 0



• Are there Python packages that do the work for us? Maybe they also do a better job?! Most popular package is NLTK (Natural Language Tool Kit), which we will discuss





How to identify sentences correctly? (2)

## Sentence identification - continued

- Example 1:
  - 236 points, or 1.8 percent, to 13,535.74."
  - Result:
    - The S&P 500 rose 43.44 points to 4,159.12. 1.
    - 2.
  - 3. to 13,535.74. 🗸
  - $\rightarrow$  Good job.
  - the text to be a single sentence. Poor job!

You find this example in "NLTK\_Sentence\_Tokenizer.py".

o "The S&P 500 rose 43.44 points to 4,159.12. The Dow Jones industrial average added 188.11 points, or 0.6 percent, to 34,084.15. The tech-heavy Nasdaq fared better than the rest of the market, climbing

The Dow Jones industrial average added 188.11 points, or 0.6 percent, to 34,084.15. The tech-heavy Nasdag fared better than the rest of the market, climbing 236 points, or 1.8 percent,

 $\circ$  Repeat the analysis with the text being lower case and there is <u>NO split</u>  $\rightarrow$  NLTK considers





How to identify sentences correctly? (3)

## Sentence identification - continued

- Example 2:
  - Brown reporting from Washington D.C."
  - Result:

    - 2. bankruptcy. 🗴
    - 3. Michael T. Brown reporting from Washington D.C. <
    - $\rightarrow$  Okay performance.
    - $\rightarrow$  Performance depends on specific abbreviations (FBI vs. SEC).

You find this example in "NLTK\_Sentence\_Tokenizer.py".

o "On Sept. 16, 2020, the U.S. president appointed John D. Smith as head of the F. B. I. While Jane C. Taylor became the president of the S. E. C. On Jan. 5, 2020, J. C. Penny filed for bankruptcy. Michael T.

1. On Sept. 16, 2020, the U.S. president appointed John D. Smith as head of the F. B. I. 🗸 While Jane C. Taylor became the president of the S. E. C. On Jan. 5, 2020, J. C. Penny filed for

O Repeat the analysis with the text being lower case and there is just ONE split (sentences 1 and being lower case) 2 from above are not identified)  $\rightarrow$  NLTK considers the text to be a <u>two sentence</u>. Poor job.







How to identify sentences correctly? (4)

## **Sentence identification - continued**

- 41.85 vs. 31.67 (our approach).
- Key problem: missing splits when there are no whitespaces!
  - plans or strategies"
  - Where does this come from?
    - "in the federal securities laws. The Company wishes to insure"
    - "may not occur. Generally, these statements"
    - $\rightarrow$  It is the initial filings!
  - NLTK tokenizer does not identify end of sentence, but our approach does!



### • When you apply the NLTK tokenizer to the 10-Ks from Problem 9, the average WPS is

o "This Annual Report contains forwardlooking statements as that term is defined in the federal securities laws. The Company wishes to insure that [...] may not occur. Generally, these statements relate to business

see https://www.sec.gov/Archives/edgar/data/719494/000114420411018856/0001144204-11-018856.txt

 $\circ$  " " is html code for "non-breaking space"  $\rightarrow$  html code is deleted by BeautifulSoup  $\rightarrow$ 





# **Sentence identification - continued**

- Conclusion: extensive text editing is required!
  - Keeping upper- and lower-case letters may be helpful.
  - Remove numbers (incl. dots, commas).
  - Delete abbreviations (e.g., middle names, U.S.A., Mr., Dr., Jan., Feb.). Ο
  - The documents we work with have been edited to some extent (see my solution to problem 6). In a research project, you should do more.
  - Always manually check your results!
- https://sraf.nd.edu/textual-analysis/for-beginners/

Bill McDonald's view: "Textual analysis is not like inverting a matrix, where a routine developed in another context will still provide exactly the same result. For example, using **NLTK** to produce an average-words-per-sentence measure for 10-Ks is very simple but produces disastrous results."





### Problem 10 – Determine the fraction of complex words of 10-Ks

# Problem 10: determine the fraction of complex words for 10-K filings from Problem 6

- A complex words is a word with more than two syllables.
- Loughran and McDonald provide the number of syllables for all words that appear in at least one SEC filing in their master dictionary which is available at http://www3.nd.edu/~mcdonald/Word\_Lists.html. The file ("LoughranMcDonald\_MasterDictionary\_2014.xlsx") is available in our course folder.
- Create a csv file that contains the CIK (column 1), the filename (column 2), the total number of lacksquarewords (column 3), and the number of complex words (column 4).
- The file "Complex\_Words.txt" (also available in our course folder) contains the list of words with more than two syllables according to the master dictionary. Each line contains exactly one word.

### Hints:

- The programming is very similar to Problem 7  $\rightarrow$  use the solution to Problem 7 as starting point.  $\circ$  Since there are many complex words (47,155), the execution of the program will take more time.







## Problem 11: determine the file size for 10-K filings from Problem 6

- of the complete submission file (column 3), and the file size of the main text ("\_cleaned.txt") (column 4).
- Hints:
  - The command os.path.getsize() is helpful here.
  - Before you can use the previous command, you must import the "os" module.

The programming template for this problem is "Problem\_11\_determine\_file\_size\_form.py".



• Create a csv file that contains the CIK (column 1), the filename (column 2), the file size







Further text editing

# Further data editing operations

### Motivation: $\bullet$

- It is important to know which words drive results (see Loughran and McDonald (2011)).  $\rightarrow$  how to get a list of the <u>most frequent words?</u>
  - $\rightarrow$  Problem 12: working with counter objects.
- For textual similarity, additional editing steps may improve accuracy.
  - Some words (e.g., "the", "a", "and") are omnipresent  $\rightarrow$  might be better to drop them.
  - Using inflections may not be helpful:
    - "According to its report, X lost \$10 million." vs. "X reports a loss of \$10 million."

After Problem 12, we will look at Python's Natural Language Toolkit (NLTK). NLTK helps to:

- drop stop words.
- reduce words to their stem.





The programming template for this problem is "Problem 12 Most Frequent Words form".

## **Problem 12: identify the most frequent words in a text**

submission files) of Microsoft, Coca Cola, and 3M. The file names are "cik\_link\_adj.txt" where *link\_adj* is the part of the link after the last slash /. All files are listed in the file "list\_10-K\_filings\_textual\_similarity.csv".

### Your task:

- Create a list of the 100 most frequently used words in this text corpus. The output should be a table (e.g., csv file) with the words and their absolute frequencies. Are the top 100 words plausible?
- Optional extra task: create a list of the top 100 bigrams and their frequencies. To save time, you do not need to program the editing of the 10-Ks. The second zip file "<u>10-</u> Ks\_Textual\_Similarity\_edited.zip" contains the edited files. The editing is very similar to the one in
- Problem 6.

- In our course folder, you find the file "10-Ks\_Textual\_Similarity.zip". The file contains the 10-Ks (full





Problem 12 – Hints

## **Problem 12 - continued**



### **Container datatypes**

- Python has several container datatypes.
- You already know lists, which are one of the container datatypes.
- Here, you need counters, which are a special version of dictionaries (another container datatype) For more information on the different container datatypes see
- $\bullet$ https://docs.python.org/3/library/collections.html#collections.Counter
- Before trying to solve Problem 12, go over my introduction on datatypes.
  - The file (Introduction\_Container\_Datatypes.py) is available in our course folder.
  - The first part is just a recap of lists. 0
  - The second part covers counters. Ο



The programming template for this problem is "Problem\_12\_Most\_Frequent\_Words\_form.py".





Introduction to NLTK (1)

# Python's Natural Language ToolKit

- NLTK can split texts in sentences and/or words ("tokenization"), delete commonly used words from text ("stop words"), and much more.
- We will discuss tokenization, stop words, and stemming on the subsequent slides.  $\bullet$  $\rightarrow$  There is also a short introduction ("NLKT\_introduction.py") available in our course folder.
- Before you can use these tools, you need to download the NLTK components.
  - Alternative 1:
    - *import nltk*  $nltk.download(component_name) \rightarrow e.g., nltk.download('punkt')$
  - Alternative 2: Ο *import nltk nltk.download()*  $\rightarrow$  a new window opens





### Introduction to NLTK (2)

### Downloading NLTK components – continued

NLTK Downloader File View Sort Help	2	_		×
Collections	orpora Models All Packages			
Identifier	Name	Size	Status	^
all	All packages	n/a	partial	
all-corpora	All the corpora	n/a	partial	
all-nltk	All packages available on nltk_data gh-pages bran		partial	
book	Everything used in the NLTK Book	n/a	partial	
popular third-party	Popular packages Third-party data packages	n/a n/a	partial not installed	
				~
Download			Refres	h
Server Index: h	ttps://raw.githubusercontent	com/n	ltk/nlt	:k_
Download Directory: C	:\Users\ahillert\AppData\Roa	ming\n	ltk_dat	a

### Select the components you need and click on "download".

•

	orpora Models All Packages		
Identifier	Name	Size	Statu
porter_test	Porter Stemmer Test Files	195.8 KB	not inst
ppattach	Prepositional Phrase Attachment Corpus	763.4 KB	not inst
problem_reports	Problem Report Corpus	1008.7 KB	not inst
product_reviews_1	Product Reviews (5 Products)	138.0 KB	not inst
product_reviews_2	Product Reviews (9 Products)	166.7 KB	not inst
propbank	Proposition Bank Corpus 1.0	5.1 MB	not inst
pros_cons	Pros and Cons	728.8 KB	not inst
ptb	Penn Treebank	6.1 KB	not inst
punkt	Punkt Tokenizer Models	13.0 MB	installe
qc	Experimental Data for Question Classification	122.5 KB	not inst
reuters	The Reuters-21578 benchmark corpus, ApteMod v	6.1 MB	not inst
rslp	RSLP Stemmer (Removedor de Sufixos da Lingua P	3.7 KB	not inst
rte	PASCAL RTE Challenges 1, 2, and 3	377.2 KB	not inst
sample_grammars	Sample Grammars	19.8 KB	not inst
semcor	SemCor 3.0	4.2 MB	not inst
concoval	SENSEVAL 2 Corpus: Sense Tagged Text	2.1 MB	not inst
Download			R
Server Index: h	ttps://raw.githubusercontent	com/n	$1 \pm k/1$





Tokenization with NLTK

# What does tokenize mean?

- Tokenize = split a text into groups.
- Common groups
  - Sentences (see Problem 9) from nltk.tokenize import sent\_tokenize test\_text="Sentence one. Sentence two? This is sentence three!" sentence\_list=sent\_tokenize(test\_text)
  - Words Ο

from nltk.tokenize import word\_tokenize test text="This is a sentence with a lot of different words and 2 numbers." sentence\_list=sent\_tokenize(test\_text)

The nltk.tokenize is based on a combination of several regular expressions. Problem 9)



 $\rightarrow$  similar to what we have developed. It is more advanced, but not necessarily better (see



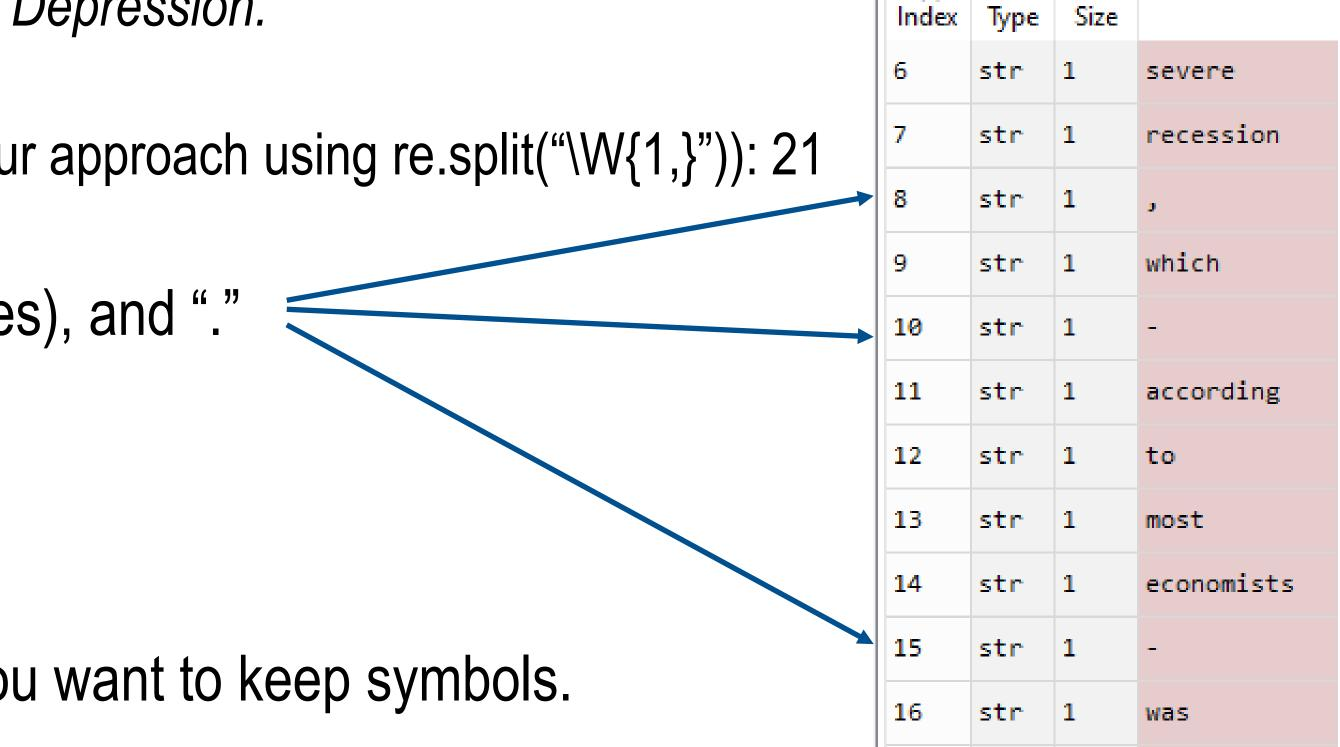


### NLTK word tokenizer

# **Performance of NLTK word tokenizer**

- Example
  - was the worst recession since the Great Depression."
  - Word length according to NLTK: 25 0
  - $\circ$  Actual length (and length according to our approach using re.split("\W{1,}")): 21
- What is the problem?  $\rightarrow$ NLTK includes symbols: ",", "-" (2 times), and "."  $\rightarrow$ Word count overstated!
- **Conclusion:** 
  - $\circ$  Use our re.split("\W{1,}") approach.
  - NLTK word tokenizer only helpful if you want to keep symbols.

"The covid pandemic resulted in a severe recession, which - according to most economists -







### Stop words with NLTK

# What are stop words?

- Words with
  - $\rightarrow$  Hard to identify. For company filings irony is not an issue, but analysts' questions in a
  - 1. a very high frequency and that are <u>usually uninformative</u> like "and", "the", "or", etc. 2. ambiguous meaning, e.g., words that often express irony and/or sarcasm. conference may be ironic or sarcastic.
- <u>Remember</u>: if stops words are equally distributed across documents, they will not bias sentiment scores.
- NLTK has a list of stop words.  $\bullet$ from nltk.corpus import stopwords stop\_words = set(stopwords.words("english print(stop\_words)
- See the NLTK introduction for how to remove stop words from texts.





### Stemming with NLTK

# What does stemming mean?

- Reducing inflected words to their word stem/root.
- The most common stemming algorithm for English is the Porter algorithm.
- NLTK syntax  $\bullet$ from nltk.stem import PorterStemmer example\_words=["play", "player", "players", "played", "playing"] for word in example\_words: print(PorterStemmer().stem(word))
- (2011) argue against stemming.



It is not clear whether stemming is the best approach. For instance, Loughran and McDonald





### Further information on NLTK

# NLTK

- Python's NLTK can do much more than the three tasks from the previous slides.
  NLTK does not only work for English but also for other languages. However, the English
- NLTK does not only work for English bu toolkit is the most powerful.
- To get a detailed introduction, I recommend the learning videos by "sentdex". It is a series of 21 videos covering different topics/NLTK modules. The link is: <u>https://www.youtube.com/watch?v=FLZvOKSCkxY&list=PLQVvvaa0QuDf2JswnfiGkliBInZnIC4HL</u>
- Further references:
  - o https://pythonprogramming.net/stemming-nltk-tutorial/
  - o https://pythonspot.com/en/nltk-stemming/
  - o <u>http://www.nltk.org/</u>







### Problem 13

## **Problem 13: Word Stemming**

- Take the edited files from the zip file "10-Ks\_Textual\_Similarity\_edited.zip" and transform the text to word stems.
- Save the stemmed filings as new files, e.g., "...\_stemmed.txt"
- Slide 71 provides information on how to use NLTK's word stemming tool

The programming template for this problem is "Problem\_13\_Stemming\_form.py".







### Problem 14 (1)

### **Problem 14: Jaccard Similarity**

Compute the Jaccard similarity of a firm's 10-K to the firm's 10-K from the previous year. Use different versions of the 10-K filings:

- the edited files from the zip file "10-Ks\_Textual\_Similarity\_edited.zip". 1.
- the files from 1. but delete stop words. 2.
  - define your own list of stop words based on the 100 most frequently used words. а. Select only the words that you consider uninformative.
  - use the stop word list from Python's NLTK package (see slide 70). b.
- the files from Problem 13, i.e., the stemmed version ("...\_stemmed.txt"). 3.
- the files from 3. but remove stop words. 4.

 $\rightarrow$  Are the results similar? Does the data editing matter?

See the next slides for additional information.

The programming template for this problem is "Problem\_14\_Jaccard\_Similarity\_form.py".



### Problem 14 (2)

## **Problem 14 – continued**

- Recap of the Jaccard similarity measure: J(A
- Example:
  - A: "This is the first text of the Jaccard example." B: "This sentence represents the second Jaccard example."  $\rightarrow |A \cap B| = 4$  and  $|A \cup B| = 11 \rightarrow$  Jaccard similarity = 4 / 11=0.3636
- Stop words and stemming in Tetlock (2011)
  - 0 *"newswire."* Footnote 2

"I also use a standard word-stemming algorithm to equate all similar forms of a word—e.g., "changing" Ο and "changed" are both derivatives of "change."" Footnote 2

$$(A,B) = \frac{|A \cap B|}{|A \cup B|}$$

"Before identifying unique words and bigrams, I exclude a standard list of 119 extremely common words such as "into," "so," and "that"; 42 common numbers (0 through 9 and 1978 through 2009); and 27 terms that are ubiquitous in financial news stories, such as "Dow Jones," "New York," and





### Summary statistics and correlations of Jaccard similarity

### **Summary stats**

Specification	mean	std dev	min	p50	max
default	0.806	0.102	0.515	0.820	1.000
own stop words	0.803	0.103	0.509	0.818	1.000
NLTK stop words	0.801	0.105	0.505	0.816	1.000
stemmed	0.820	0.088	0.571	0.835	1.000
stemmed + own stop words	0.817	0.090	0.563	0.833	1.000
stemmed + NLTK stop words	0.814	0.091	0.560	0.830	1.000

## Correlations

		own stop	NLTK stop		stemmed + own	stemmed + NLTK
Specification	default	words	words	stemmed	stop words	stop words
default	1					
own stop words	1	1				
NLTK stop words	0.9999	1	1			
stemmed	0.9935	0.9932	0.9929	1		
stemmed + own stop words	0.9939	0.9937	0.9933	1	1	
stemmed + NLTK stop words	0.9941	0.9938	0.9935	0.9999	0.9999	1

 $\rightarrow$  Removing stop words does hardly affect Jaccard similarity. Stemming has a small effect.



- 1. Removing stops words  $\rightarrow$ decline in similarity.
- 2. Stemming words  $\rightarrow$  increase in similarity.







- **Part 1:** Getting familiar with Python
- **Part 2:** Preparing documents for textual analysis
- Part 3: Textual analysis (tone)
- Part 4: Readability, language complexity, and textual similarity
- Part 5: Machine learning







### **Overview of Part 5: Machine learning**

# **Programming problems in Part 5: Machine learning**

- Problem 15: Naïve Bayes using NLTK movie review corpus.
- Problem 16: Introduction to linear models using SciKitLearn package.
- Problem 17: Application of Ridge and LASSO to text data.







### Naïve Bayes – Problem 15

## **Problem 15 - Naïve Bayes with NLTK**

In our course folder, you find the script "NLTK\_Sentiment\_Analysis.py". This script uses the "Movie" • Review" corpus from NLTK. The corpus contains 2,000 movie reviews. The first 1,000 reviews are negative and the second 1,000 are positive.

### Tasks: $\bullet$

- 1. Go over the script and see what the commands do.
- 2. The script uses 1,900 reviews as the training set and 100 as the testing set. What changes if you use 1,000 reviews as training and the other 1,000 as testing set?
- 3. The script uses only the 3,000 most frequently occurring words for the classification. What happens if you use 5,000 words?
- What happens if you use the 3,000 most frequent words but exclude the 200 most frequent words? 4.









## **Problem 16 – Introduction to linear models with SciKitLearn**

In our course folder (introductions  $\rightarrow$  SciKitLearn), you find the script "Introduction\_SciKitLearn.py". This script comprises 10 parts that guide you through different linear models. The introduction starts with a standard OLS regression using a toy data set and, in the second step, a larger data set. It also shows you how to standardize variables. Next, it introduces you to the syntax of Ridge regressions and explains how to perform cross-validation. Last, it repeats the parts on Ridge regressions for LASSO regressions.

The accompanying data set is "regression\_data\_scikit.csv". You find it in the same folder.

Task: go over this introduction and learn how to use Ridge and LASSO!









## **Problem 17 – Application of Ridge and LASSO to text data**

In this problem, we will apply Ridge and LASSO regressions to text data. As text corpus, we will use all form 10-K filings from 2007 and 2008 that can be matched with CRSP (stock market data). Using these filings, we will analyze the relation between the filing CARs (abnormal return from day t [filing day] to day t+3 as in Loughran and McDonald (2011)) and the frequencies of the words in the 10-Ks. More specifically, we will regress the CARs on the (relative) frequency of all words that are found in at least one form 10-K filing. Thus, we have a high-dimensionality problem (n is about 8,500 filings, k is about 40,000 unique words).

### Tasks:

- Train and tune a Ridge/LASSO model on the CARs and texts of the filings from 2007.
- Test the model out-of-sample for 2008. What is the R2? What is the MSE?
- Compare the coefficients between Ridge and LASSO.

The programming template for this problem is "Problem\_17\_Ridge\_LASSO\_text\_data\_form.py".







